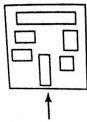

NATA Aptitude Section - Mock Test 1

	TOTAL						
Stu	udent Name :						
Ce	nter Name :						
To	tal Marks: 80			Tota	al Time: 50 mi	ins	
No	te: There are 4	10 questions. Each Qu	estion carries	2 m	arks. There is	no negat	ive marking
#	Question	and Answer Options	;				
1.	In a library there are books that teach one or more of 4 subjects: History, Geography, Politics and Economics. All the History books also teach Politics. None of the books that teach Economics also teach History or Geography. All the books that teach Politics also teach Geography. If the number of books that teach Economics is half of those which teach Geography. If the total number of books in the library is 1500, how many books teach Geography?						
a)	500	b) 750	c) :	1000		d) Can	not be determined.
2.	2. Find the odd one out from the following numbers : 1341, 6211, 322, 413, 261, 31212, 11621, 3511						
a)	1314	b) 322		c)	11621		d) 3511
3.	Covered (entrance with a roof s	supported by (colur	mn and usuall	y with pe	ediment above is called as
a)	Reval	b) Gable		c)	Portico		d) Vault
4.	What is t	he standard size and	weight of bric	k in I	ndia?		
a)	210 x 150 x 7	5 mm, 3.5 kg		b)	230 x 150 x	75 mm, 3	.0 kg
c)	230 x 150 x 7			d)	230 x 150 x 3		
5.	Find the 1 13, 42, 12	missing number in the 29, 390, ?	e series:				
a)	1173	b) 642		c)	784		d) 1170
6.	Some fans are electric All bulbs are electric Some electric are dangerous Based on the above statements, which of the following options is definitely true or false?						
a)	Some bulbs a			b)	Some fans a		
c)	Some bulbs a	re dangerous.		d)	Some electri	ic are fan	S.
7.	Minimum	n width of a landing sh	nould be				
a)	equal to widt			b)	half the wid		rs .
c)	one fourth th	e width of stairs		d)	None of the	above	
8.	The wedg	ge shaped stone at the	e top centre o	f an	arch is called		·
a)	Lintel	b) Plinth		c)	Keystone		d) Dentile
9.			•		•		d height equal to the side ng volume of the cube in
a)	26.81	b) 125		c)	267.5		d) 32.51
		· · · · · · · · · · · · · · · · · · ·					

10. The problem figure shows the top view of the object looking in the direction of arrow. Identify the elevation from amongst the answer figures.





11. Who is the winner of Pritzker Architecture Prize 2017?

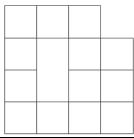
a)	B.V. Doshi	b) Ramon Vilalta
c)	Charles Correa	d) Alejandro Aravena

12. Identify the following stone type.



a) Kadappa b) Basalt c) Kota d) Granite

13. Count the number of squares in the figure given below.



a) 17 b) 20 c) 15 d) 18

14. Identify the following logo of the architecture organization.




a) School of Planning and Architecture b) Council of Architecture c) Indian Institute of Architecture d) PEATA India

15. Which one of the following is a wrong statement?

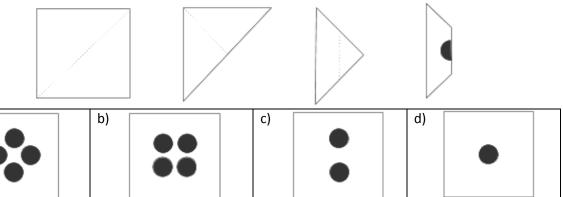
- a) Greenhouse effect is a natural phenomenon
- b) Eutrophication is a natural phenomenon in freshwater bodies
- c) Most of the forests have been lost in tropical areas
- d) Ozone in upper part of atmosphere is harmful to animals

16. 3D problem figure shows the view of an object. Identify the correct top view from amongst the answer figures.





17. A square piece of paper is folded along the dotted lines as shown and then the black portion is cut as shown. Choose the option that shows the correct cut when the paper is unfolded.



18. Identify the following monument.

a)



a)	Gol Gumbaz	b)	Tomb of Safdarjung
c)	Chota Imambara	d)	Qutb Shahi Tomb

19. Identify the following motif of the structure.



a) Abacus	b) Architrave	c) Shaft	d) Capital			
20. Orange can be used as a symbol of						
a) Fear	b) Wealth	c) Peace	d) Creativity			
21. Buckingham Pala	ce is located in					
a) Singapore	b) Paris	c) London	d) Geneva			
22. Tungabhadra and Bhima are the tributaries of						
a) Yamuna	b) Godavari	c) Brahmaputra	d) Krishna			

23.	Which of the opt	ions is simp	le rotation of th	ne give	en figure?		
			A N F R U O D G H Q E R H M J C Z C	P S L M C P F E	Y G K L B B		
a)	C H Q D R A N N M M M M M M M M M M M M M M M M M	E B (d	C Z C Z C C C C C C C C C C C C C C C C	c)		d)	A A B B B B B B B B B B B B B B B B B B
24.	The problem figu		-	-	ect looking from the r figures.	direct	ion of arrow.
	,						
a)		b)		c)		d)	
25.	3D problem figur answer figure.	e shows th	e view of an obj	ect. Ic	dentify the correct top	view	from amongst the
			R	Y)			
a)	日	b)		c)	=	d)	
26.	Identify the corre	ectly match	ed pair				
	Basal Convention – B				Montreal Protocol - 0		
c)	Kyoto protocol – Clin	natic change	9	d)	Ramsar Convention -	- Grou	und water pollution
27.	•	_	_		nswer figures, which the direction of arrow		ne same elevation a
- 1	^	1.)			^	-11	^

28. Identify the flooring type in the following image.



a)	Sandstone	b) Terrazzo	c) Slate	d) Porcelain
ω,	Danasconc	0, 10114220	<i>c,</i> 3 .a.c	a, . o. ce.a

29. A number has 5 digits. The sum of the digits is 15. The product of the digits is 120. The number is divisible by 5. It has more odd digits than even and none of the digits are repeated. Identify the number from the options given.

a)	35421	b) 31245	c) 61215	d) 31254
l a	33421	0) 31243	C) 61215	U) 31234

30. Read the three statements below and the conclusions deduced from these statements.

Statements:

All tables are furniture.

Some sofas are tables.

All sofas are flowerpots.

Conclusions:

- 1. Some tables are flowerpots.
- 2. Some flowerpots are furniture.
- 3. All sofas are furniture.

Based only on the above statements, which of the conclusions definitely follows?

- a) Only 1 follows b) Only 1 & 3 follow c) Only 2 follows d) Only 1 & 2 follow
- 31. Find the odd one out from the options given.

a) June: January b) April : May c) September	er : October d) March : July
--	------------------------------

32. Common indicator organism of water pollution is:

	a)	Entamoeba histolytica	b)	Escherichia coli
	c)	Eichhornia crassipes	d)	Lemna paucicostata
-				

33. Gopuram belongs to ______ style of architecture.

e) Victorian	f) Gothic	g) Dravidian	h) Greek

34. Identify the following city from the image.



a)	New York	b) London
c)	Sydney	d) Berlin

35. Which is the largest of the peninsular rivers?

a) Mahanadi b) Yamuna c)) Godavari	d) Brahmaputra
--------------------------	------------	----------------

NATA Drawing Section - Mock Test 1

Q.1.	One late afternoon, you along with your family members were enjoying a	Marks:	Time:
	boat ride along a river and viewed a spectacular sunset. You noticed that	55	65 mins
	the boat was moving from south to north and all of you were facing north.		
	Suddenly, your youngest brother shouted and told everybody to see the		
	river bank on your right side. You saw a series of high-rise apartment		
	buildings interspersed with trees. But, in the middle, there was a beautiful		
	river ghat, a garden and small white mosque adjacent to it. Lots of birds		
	were flying around and sitting on its golden dome. In the concrete jungle,		
	the small structure seemed to be a nice relief. Develop a coloured sketch		
	(use dry colour) of what you experienced.		
Q.2.	Make a visually pleasing 2d composition using 2 circles, 4 squares and 3	Marks:	Time:
	triangles. the shapes can vary in size. however they should not overlap.	35	35 mins
	Use an interesting color scheme using 4 colors. Size 10 cm x 10 cm.		
Q.3.	Create a balanced structure using 6 cylinders and 1 cone. Render with	Marks:	Time:
	relevant light shade and shadow if light is coming from the right side.	35	35 mins

NATA Maths Section

1.
$$\begin{vmatrix} a & b & c \\ b & c & a \\ c & a & b \end{vmatrix} = 0, \text{ then }$$

a)
$$a^3 + b^3 + c^3 = 3abc$$
 b) $a^3 + b^3 + c^3 = 0$ c) $a^2 + b^2 + c^2 = 0$ d) $a + b + c = 0$

b)
$$a^3 + b^3 + c^3 = 0$$

c)
$$a^2 + b^2 + c^2 = 0$$

d)
$$a + b + c = 0$$

2. If
$$\alpha + \beta + \gamma = 2\theta$$
, then $\cos \theta + \cos(\theta - \alpha) + \cos(\theta - \beta) + \cos(\theta - \gamma)$ is equal to

a)
$$4\sin\frac{\alpha}{2}\cdot\cos\frac{\beta}{2}\cdot\sin\frac{\gamma}{2}$$
 b) $4\cos\frac{\alpha}{2}\cdot\cos\frac{\beta}{2}\cdot\cos\frac{\gamma}{2}$ c) $4\sin\frac{\alpha}{2}\cdot\sin\frac{\beta}{2}\cdot\sin\frac{\gamma}{2}$

b)
$$4\cos\frac{\alpha}{2}\cdot\cos\frac{\beta}{2}\cdot\cos\frac{\gamma}{2}$$

c)
$$4 \sin \frac{\alpha}{2} \cdot \sin \frac{\beta}{2} \cdot \sin \frac{\gamma}{2}$$

d) $4\sin \alpha \cdot \sin \beta \cdot \sin \gamma$

3. In
$$\triangle ABC$$
, $(a + b + c) \left(\tan \frac{A}{2} + \tan \frac{B}{2} \right)$ is equal to

a)
$$2c \cot \frac{c}{2}$$

b)
$$2a \cot \frac{A}{2}$$

c)
$$2b \cot \frac{B}{2}$$

d) $tan\frac{c}{2}$

4. If
$$y = \sin(\log_e x)$$
, then $x^2 \frac{d^2y}{dx^2} + \frac{dy}{dx}$ is equal to

a)
$$sin(log_e x)$$

b)
$$\cos(\log_e x)$$

c)
$$y^2$$

d) *-y*

5. The area bounded by
$$y = x^2 + 2$$
, x-axis, $x = 1$ and $x = 2$ is

a)
$$\frac{16}{9}$$
 sq.units

b)
$$\frac{17}{3}$$
 sq.units

c)
$$\frac{13}{3}$$
 sq. units

d) $\frac{20}{3}$ sq. units

d) 4.25 g

7. The empirical formula of C₂H₂ is A

d) atomic mass

Percentage of oxygen present in water is 8.

9. According to Bohr's model of atom

a) $mvr = \frac{nh}{2\pi}$	b) $mvr = \frac{2\pi}{nh}$	$mvr = \frac{nh}{2\pi^2}$	$mv^2r = \frac{nh}{2\pi}$
----------------------------	----------------------------	---------------------------	---------------------------

10. Which of the following expression gives the de Broglie relationship?

a)	<u>h</u>	b) $\frac{h}{}$ = p	c) <u>v</u>	d) $\lambda = \frac{h}{h}$
	$\lambda = Mp$	mv	$\lambda m = P$	mv

11. The surface charge density of an irregular shaped conductor is

e) zero	f) infinity
g) constant	h) different at different points

12. An electric charge Q is placed at one of the corners of a cube of side A. The electric flux through all the six faces of the cube is

a)	Q	b)	_Q_	c)	Q	d)	<u>Q</u>
	$oldsymbol{arepsilon}_0$		$3arepsilon_0$		$6arepsilon_0$		$8arepsilon_0$

13. The SI unit of surface integral of electric field is

a) V	b) N/C	c) Vm	d) C/m ²
------	--------	-------	---------------------

14. An electric dipole is put in south-direction in a sphere filled with water. Which is the correct statement?

a)	Electric flux is coming towards the sphere	b)	Electric flux is coming out of the sphere
c)	Electric flux entering into the sphere and leaving the sphere have the same magnitude	d)	Water does not permit the electric flux to enter into the sphere

15. A condenser of capacity $40\mu F$ is charged to a potential 1 KV. What is the work done in raising the potential ?

a) 5 J b) 10 J c)	c) 20 J	d) 30 J
-------------------	---------	---------

